Surge Protective Device



Description

Surge Protection Device (SPD) is a transient surge suppression device consisting of varistor (MOV), Gas Discharge Tube (GDT) and thermal fuse (ATCO). When a high-amplitude transient surge occurs in the circuit, SPD suddenly changes to low impedance, clamping the voltage to a safe level and discharging the surge current.

SETsafe | SETfuse SD10C120/240 series is specially designed for outdoor lighting. Surge level complies with IEEE C62.41.2 Location category C high exposure level requirements to protect LED lights from damage by surges. SD05K series built-in Thermal protection, which can safely fail when suffering sustained overvoltage or internal varistor degradation.

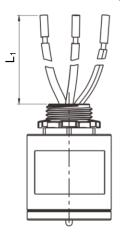
Features

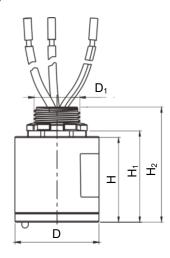
- Sealed Enclosure, IP66
- Differential and Common Mode Protections
- One-port or Two-port Surge Protective Device (SPD)
- Thermal Protection and Failure Indication
- Small Size

Applications

- **Outdoor Street Lighting**
- Parking Lighting
- **Highway Lighting**
- Landscape Lighting
- Traffic and Signal Lighting

Dimensions (mm)





L ₁	Н	H ₁	H ₂
150.0 ± 5.0	39.0 ± 1.0	42.0 ± 1.0	53.0 ± 1.0
D	D ₁		
Ф39.0 ± 1.0	1/2-14NPSL		

Note:

The wire length "L₁" can be customized as required.

Agency Approvals

Agency Information		Standards	NO.	Category
Al °	UL	UL 1449	E322662	Type 1
c FU ®	CUL	CSA C22.2 NO.269, CSA ECN 516	E322662	Type 1
Environment	NA	RoHS 2.0 & REACH	Compliant	

Surge Protective Device

Schematics

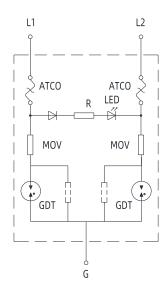


FIGURE SD10C120/240-1

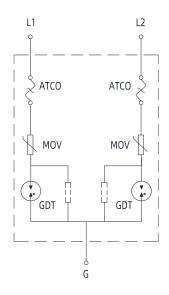


FIGURE SD10C120/240-2

Specifications

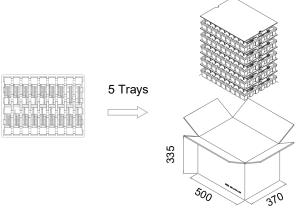
Model N	Mode	Max. Continuous Operating	Nominal Discharge Current	Max. Discharge Current	Voltage Protection Rating	Short Circuit Current Rating	Schematic	Agency Approvals
		MCOV	I n	I _{max}	VPR	SCCR		c Al ®us
		(VAC)	(kA)	(kA)	(V)	(kA)	FIGURE	UL, CUL
SD10C120/240AH	L-G	150	10	25	1200	200	SD10C120/240-1	
	L-L	300			2000			•
SD10C120/240AM	L-G	150	10	15	1200	200	SD10C120/240-1	
	L-L	300			2000			•
SD10C120/240GH	L-G	150	10	25	1200	200	SD10C120/240-2	
	L-L	300			2000			•
SD10C120/240GM	L-G	150	10	15	1200	200	SD10C120/240-2	
	L-L	300			2000			•

 $[\]verb|| \bullet || \text{ indicates that the product has been certified, and } \verb|| \circ || \text{ indicates that the product has not been certified.}$

Surge Protective Device

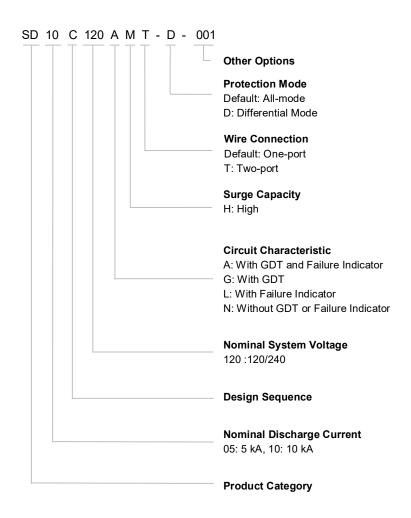
Packaging Information

Item	Tray	Carton		
Dimensions (mm)	470 × 350 × 57	500 × 370 × 335		
Quantity (PCS)	32	160		



- Please contact us if you have special packaging requirement.

Part Numbering System



Reminder:

Part numbering system in the datasheet is only for selecting correct parameter and product features. Before pl aing order, please contact us for specifications and use the part number and product code in the specifications to place order to ensure the part is correct. Product code is the unique indentification.

Overvoltage

Electricity is an essential part of modern human production and life. But power facilities are threatened by internal and external overvoltages. Power system overvoltage mainly includes:

Transient overvoltage of atmospheric origin: Lightning strikes instantly generate high energy, generating surge currents up to hundreds of kA, and lightning wave can invade along power lines, causing damage to power facilities and electrical equipment

Transient overvoltage due to switching: Switching operations of a power utility may cause overvoltage.

Temporary overvoltage: A long duration (second level) temporary overvoltage (asymmetric ground fault) or harmonious overvoltage.

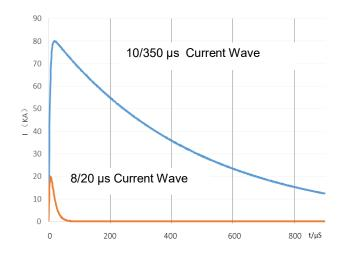
Surge Voltage Caused by Lightning

Electrical and electronic system are subject to damage from a lighting electromagnetic impulse (LEMP). Therefore SPM need to be provided avoid failure of internal system. LEMP may caused by direct, near and far lightning strikes. According to the relevant research, lightning strikes within a certain distance may cause dangerous overvoltage on the cable, endangering the equipment connected to it.

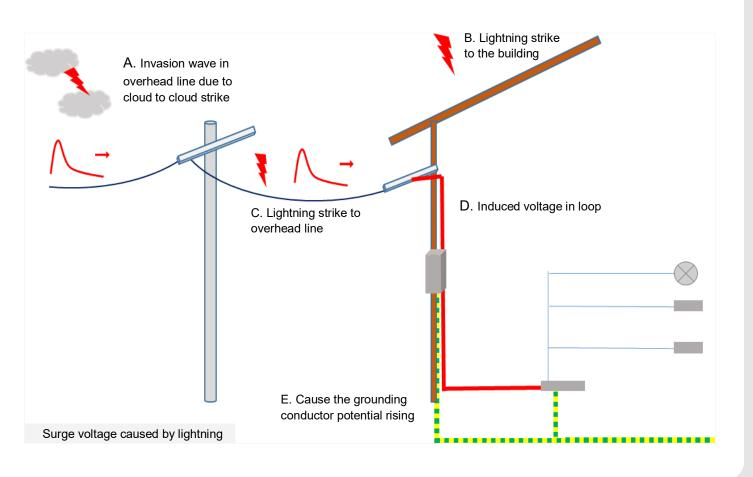
Damage Due to Lighting

The lighting can cause three basic type of damage:

- —D1: injury to living beings by electric shock;
- -D2: physical damage (fire, explosion, mechanical destruction, chemical release) due to lighting current effects, including sparking:
- —D3: failure of internal systems due to LEMP

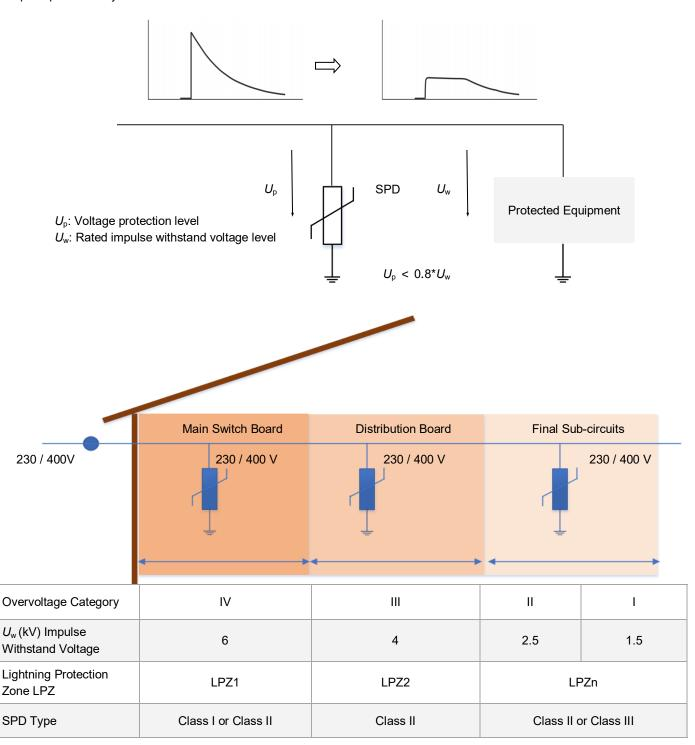


Standard lightning test wave



Impulse Withstand Voltage and Surge Protection

As the primary equipment of internal lightning-proof, SPD needs to be able to withstand surge stress and provides the level of voltage protection required for the equipment. This involves the selection and coordination of SPD in different locations to form a complete protection system.







Glossary

Item	Description	
U p	Voltage Protection Level Maximum voltage to be expected at the SPD terminals due to an impulse stress with defined voltage steepness and an impulse stress with a discharge current with given amplitude and waveshape. — (IEC 61643-11)	
8/20 µs	8/20 Current Impulse Current impulse with a nominal virtual front time of 8 μs and a nominal time to half-value of 20 μs. — (IEC 61643-11)	
1.2/50 µs	1.2/50 Voltage Impulse Voltage impulse with a nominal virtIual front time of 1.2 μs and a nominal time to half-value of 50 μs. — (IEC 61643-11)	
U _c	Maximum Continuous Operating Voltage Maximum r.m.s. voltage, which may be continuously applied to the SPD's mode of protection. — (IEC 61643-11)	
I n	Nominal Discharge Current Crest value of the current through the SPD having a current waveshape of 8/20. — (IEC 61643-11)	
I _{imp}	Impulse Discharge Current for Class I Test Crest value of a discharge current through the SPD with specified charge transfer Q and specified energy W/R in the specified time. — (IEC 61643-11)	
I _{max}	Maximum Discharge Current Crest value of a current through the SPD having an 8/20 waveshape and magnitude according to the manufacturers specification. I_{max} is equal to or greater than I_{n} . — (IEC 61643-11	
Modes of Protection	Modes of Protection An intended current path, between terminals that contains protective components, e.g. line-to-line, line-to-earth line-to-neutral, neutral-to-earth. — (IEC 61643-11	
IP	Degrees of Protection Provided by Enclosure (IP Code) Classification preceded by the symbol IP indicating the extent of protection provided by an enclosure against access to hazardous parts, against ingress of solid foreign objects and possibly harmful ingress of water.	



SPDSurge Protective Device

SD10C120/240 Serise



Usage

- 1. Frequency range is from 47 Hz to 63 Hz.
- 2. The voltage applied continuously to the SPD must not exceed its maximum continuous operating voltage U_c .
- 3. When atmosphere press is from 80 kPa to 106 kPa, the related altitude shall be from 2000 m to 500 m.
- 4. Do not touch the product body or wires directly when power is on, to avoid electric shock.

Replacement

As SPD is a non-repairable product, for safety sake, please use the same type of SPD for replacement.

Storage

Do not store SPD at high temperature, high humidity or corrosive gas environment, to avoid oxidation of the wires. Use them up within 2 years after receiving the goods.

Installation

- 1. Installation and startup may only be carried out by qualified personnel. The relevant country-specific regulations must be observed.
- 2. Check the device for external damage before installation. If the device is defective, it must not be used.
- 3. Pay attention to risk of electric shock. Please cutoff all electrical power before installation or service.
- 4. Lay the output cables to the surge protective devices (SPDs) as short as possible, without loops.
- 5. Do not apply mechanical stress to the SPD body during or after the installation.

Maintenance

- 1. Check SPD status according to instructions before and after the thunderstorm season each year.
- 2. If the indicator of "failure state" appears, the SPD is damaged. Replace the SPD with same type.
- 3. Ensure electrical connections and mountings are correct before energizing the circuit.
- 4. SPD's quality is well controlled and strictly inspected before delivery. If non-functional ones are found during operation, please contact us early enough.